Statistics Finland 🗰

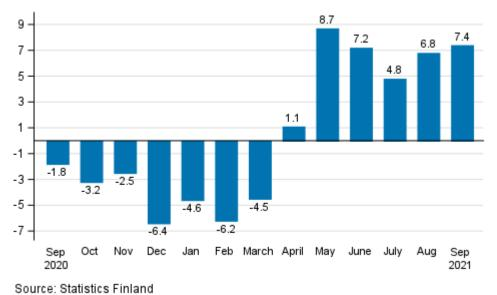
Suomen virallinen tilasto Finlands officiella statistik Official Statistics of Finland

Index of turnover of construction

2021, September

Preliminary data: Turnover of construction enterprises grew in September

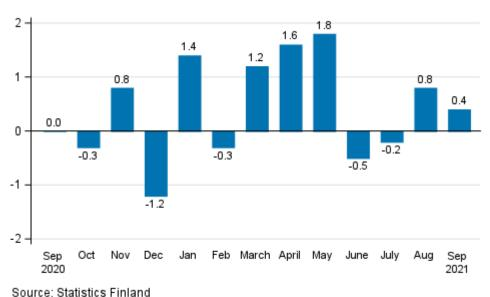
According to Statistics Finland's preliminary data, the working day adjusted turnover of construction enterprises grew by 7.4 per cent in September 2021 compared with September 2020.



Annual change in working day adjusted turnover of construction, % (TOL 2008)

Turnover increased compared with the previous month

According to the preliminary data, seasonally adjusted turnover in construction increased by 0.4 percent in September 2021 from August. In August, seasonally adjusted turnover increased by 0.8 per cent and in July turnover decreased by 0.2 per cent from one month ago.



Change in seasonally adjusted turnover of construction from the previous month, % (TOL 2008)

The calculation of indices of turnover of construction is based on the Tax Administration's data on self-assessed taxes, which are supplemented with Statistics Finland's sales inquiry. The monthly turnover of construction enterprises can have even large variations due to invoicing practices. The final invoice for major projects may be recorded in the sales of one month, even if the project had required the work of several months or years.

The factors caused by the variation in the number of weekdays are taken into account in adjustment for working days. This means taking into consideration the lengths of months, different weekdays and holidays. In addition, seasonal variation is eliminated from seasonally adjusted series, on account of which it makes sense to compare observations of two successive months as well.

The data for the latest month are preliminary and are released at a delay of around four weeks. The data may become significantly revised particularly in coming months.

Contents

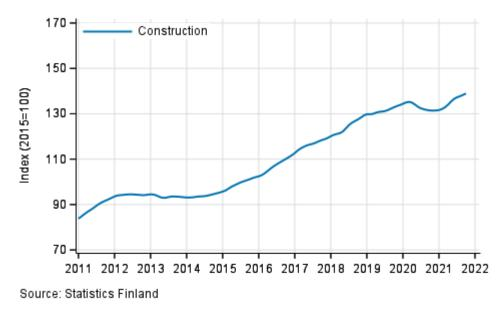
Appendix tables

Appendix table 1. Year-on-year change in working day adjusted turnover, % (TOL 2008)

	Year-on-yea	r change by	three-month	period, % ¹⁾	Cumulative year-on-year change, % ¹⁾	Year-on-year change in the latest month, % ¹⁾		
	10-12/2020	01-03/2021	04-06/2021	07-09/2021	01-09/2021	09/2021		
F								
Construction	-4.1	-5.1	5.8	6.4	2.8	7.4		

1) Year-on-year change compares the value for an examined time period to the value for the corresponding time period twelve months back.

Appendix figures



Appendix figure 1. Turnover of construction, trend series

Revisions in these statistics

The data of the statistics have become revised according to the table below. For more information about data revisions, see Section 3 of the quality description (only in Finnish).

Revision to annual changes in working day adjusted turnover of construction¹⁾

Time of publishing			2021					
	03	04	05	06	07			
F	Preliminary data, %	-5.9	0.0	6.3	6.8	9.4		
Construction	1st release, %	-4.6	0.7	7.9	7.4	6.3		
	Latest release (2021-10-29), %	-4.5	1.1	8.7	7.2	4.8		
	Revision, percentage point	1.4	1.1	2.4	0.4	-4.6		

1) The revision describes the difference of annual change percentages between the preliminary data and the latest release.



Suomen virallinen tilasto Finlands officiella statistik Official Statistics of Finland

Construction 2021

Inquiries

rakennus.suhdanne@stat.fi www.stat.fi Source: Index of turnover of construction, Statistics Finland

ISSN 1796-0479 = Official Statistics of Finland ISSN 1798-5935 (pdf)