

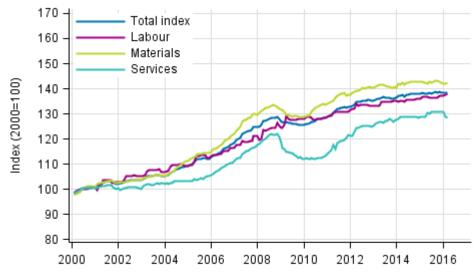
Building cost index

2016, February

Building costs remained on level with the previous year in February

According to Statistics Finland, building costs remained in February 2016 at the same level as in the year before. The prices of labour inputs in construction increased by 0.8 per cent. The prices of materials went down by 0.3 per cent and the prices of services by 2.2 per cent year-on-year.

Long term development of the Building Cost Index



Source: Statistics Finland

From January to February, the total index of building costs rose by 0.2 per cent. The prices of labour inputs went up by 0.1 per cent and the prices of materials by 0.3 per cent. The prices of services fell by 0.2 per cent from the previous month.

Building cost index 2015=100, February 2016

Professional construction of new buildings		Weights	Index	Monthly change, %	Annual change, %
Total index		1000	100,1	0,2	0,0
By type of cost	Labour inputs	400	100,9	0,1	0,8
	Materials	510	99,7	0,3	-0,3
	Services	90	98,4	-0,2	-2,2
By purpose of use	Residential building	440	100,1	0,1	0,0
	Other building construction	560	100,1	0,2	0,0

Contents

Tables	
Appendix tables	
Appendix table 1. Input indices 2015=100, February 2016	4
Appendix table 2. Residential building 2015=100, February 2016	5
Figures	
Appendix figures	
Appendix figure 1. Input indices 2015=100, largest annual changes, per cent	6
Appendix figure 2. Index clause sub-indices P 2000=100	6

Appendix tables

Appendix table 1. Input indices 2015=100, February 2016

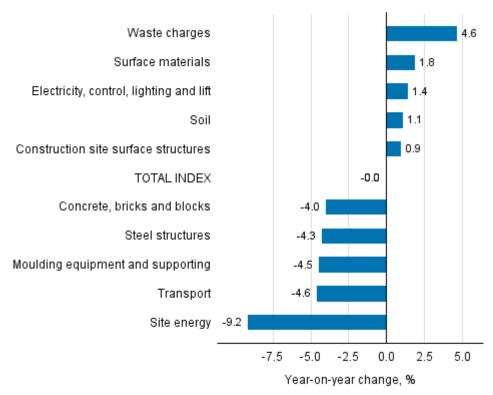
Input heading	Weights	Index	Monthly change, %	Annual change, %
0 TOTAL INDEX		100.1	0.2	0.0
01 LABOUR		100.9	0.1	0.8
02 MATERIALS		99.7	0.3	-0.3
02.1 AREA		100.7	0.7	1.0
02.1.1 Soil		100.8	1.0	1.1
02.1.2 Construction site surface structures	13.0	100.4	0.0	0.9
02.2 HOUSE	242.1	98.6	-0.1	-1.6
02.2.1 Concrete, bricks and blocks	37.8	98.1	-0.7	-4.0
02.2.2 Precast concrete units	54.4	99.5	0.0	0.2
02.2.3 Steel structures	17.3	97.3	-0.1	-4.3
02.2.4 Timber		99.0	-0.3	-1.6
02.2.5 Heat insulation	22.4	99.0	0.7	-0.6
02.2.6 Windows and doors	59.8	98.2	-0.3	-1.5
02.2.7 Roofing materials	14.4	98.4	1.8	-1.0
02.3 FACILITIES	93.3	100.9	0.7	1.1
02.3.1 Interior structures	15.9	100.4	0.4	0.7
02.3.2 Surface materials	41.2	101.6	0.1	1.8
02.3.3 Fixtures, taps and household appliances	36.2	100.4	1.4	0.4
02.4 TECHNICAL SYSTEMS		100.6	0.5	0.6
02.4.1 Heat, water and sewer	21.4	100.4	1.4	0.4
02.4.2 Ventilation	28.0	100.1	0.1	-0.4
02.4.3 Electricity, control, lighting and lift	83.3	101.2	1.0	1.4
03 SERVICES	90.2	98.4	-0.2	-2.2
03.1 SITE AND FIXTURE SERVICES	76.7	98.3	0.0	-2.6
03.1.1 Transport	27.1	97.2	0.0	-4.6
03.1.2 Mechanical work and hoisters	9.0	99.3	0.0	-1.9
03.1.3 Site facilities, scaffolding and weather protection	21.0	96.7	0.0	-1.6
03.1.4 Moulding equipment and supporting		98.3	0.0	-4.5
03.1.5 Waste charges		104.6	0.0	4.6
03.1.6 Site energy		95.9	0.1	-9.2
03.2 OTHER SERVICES		99.1	-1.4	0.4
03.2.1 Insurance		100.1	0.0	0.1
03.2.2 Connection charges	9.0	98.6	-2.1	0.5

Appendix table 2. Residential building 2015=100 , February 2016

	Weights	Index	Monthly change, %	Annual change, %
0 Total index		100.1	0.2	0.0
01 New building of residential buildings	400	100.1	0.1	0.0
01.1 Detached house	150	100.0	0.2	-0.1
01.2 Block of flats	250	100.1	0.1	0.0
02 Renovation building of residential buildings	600	100.2	0.3	0.0
02.1 Dwelling repairs of residential buildings	240	100.8	0.7	0.7
02.2 Building repairs of residential buildings	360	99.7	0.0	-0.4
02.2.1 Building repairs of detached houses	180	99.7	0.1	-0.5
02.2.2 Building repairs of blocks of flats	180	99.8	-0.1	-0.3

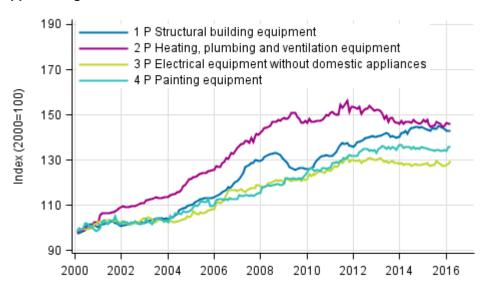
Appendix figures

Appendix figure 1. Input indices 2015=100, largest annual changes, per cent



Source: Statistics Finland

Appendix figure 2. Index clause sub-indices P 2000=100



Source: Statistics Finland



Suomen virallinen tilasto Finlands officiella statistik Official Statistics of Finland

Prices and Costs 2016

Inquiries

Mari Ylä-Jarkko

Jose Lahtinen 029 551 3776 Merja Järvinen 029 551 2458 Director in charge:

rakennus.indeksit@stat.fi www.stat.fi

Source: Building cost index. Statistics Finland