

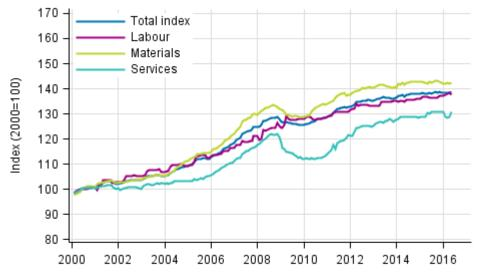
# Building cost index

2016, April

## Building costs rose by 0.3 per cent in April year-on-year

According to Statistics Finland, building costs rose by 0.3 per cent in April 2016 compared with the previous year's April. The prices of labour inputs in construction went up by 0.9 per cent and the prices of services by 0.2 per cent. The prices of materials fell by 0.1 per cent from one year ago.

#### Long term development of the Building Cost Index



Source: Statistics Finland

From March to April, the total index of building costs rose by 0.1 per cent. The prices of labour inputs fell by 0.4 per cent. The prices of materials went up by 0.4 per cent and those of services by 1.5 per cent from the month before.

### Building cost index 2015=100, April 2016

Professional construction of new buildings		Weights	Index	Monthly change, %	Annual change, %
Total index		1000	100,3	0,1	0,3
By type of cost	Labour inputs	400	100,9	-0,4	0,9
	Materials	510	99,8	0,4	-0,1
	Services	90	100,0	1,5	0,2
By purpose of use	Residential building	440	100,2	0,1	0,3
	Other building construction	560	100,3	0,2	0,3

## Contents

Tables	
Appendix tables	
Appendix table 1. Input indices 2015=100, April 2016.	4
Appendix table 2. Residential building 2015=100, April 2016	5
Figures	
Appendix figures	
Appendix figure 1. Input indices 2015=100, largest annual changes, per cent	6
Appendix figure 2. Index clause sub-indices P 2000=100	6

# Appendix tables

#### Appendix table 1. Input indices 2015=100, April 2016

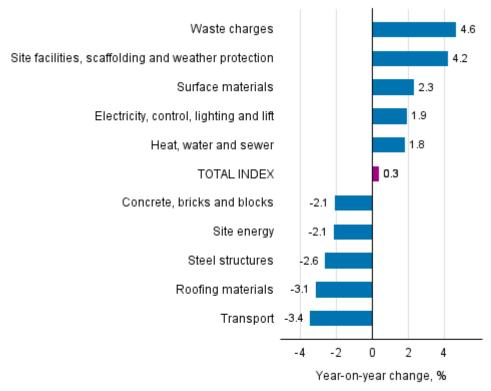
Input heading	Weights	Index	Monthly change, %	Annual change, %
0 TOTAL INDEX		100.3	0.1	0.3
01 LABOUR		100.9	-0.4	0.9
02 MATERIALS		99.8	0.4	-0.1
02.1 AREA		100.6	0.0	0.6
02.1.1 Soil	28.9	100.7	0.0	0.4
02.1.2 Construction site surface structures	13.0	100.4	0.0	0.9
02.2 HOUSE	242.1	98.4	0.4	-1.7
02.2.1 Concrete, bricks and blocks	37.8	98.2	-0.4	-2.1
02.2.2 Precast concrete units	54.4	98.9	0.0	-1.2
02.2.3 Steel structures	17.3	97.6	0.6	-2.6
02.2.4 Timber	36.0	98.6	0.0	-1.2
02.2.5 Heat insulation	22.4	98.8	-0.2	-1.4
02.2.6 Windows and doors	59.8	98.5	1.8	-1.7
02.2.7 Roofing materials	14.4	96.9	0.1	-3.1
02.3 FACILITIES	93.3	101.5	0.4	1.9
02.3.1 Interior structures	15.9	99.9	-1.1	1.0
02.3.2 Surface materials	41.2	102.0	1.0	2.3
02.3.3 Fixtures, taps and household appliances	36.2	101.5	0.5	1.8
02.4 TECHNICAL SYSTEMS	132.7	101.1	0.3	1.1
02.4.1 Heat, water and sewer	21.4	101.5	0.5	1.8
02.4.2 Ventilation	28.0	99.8	-0.9	-0.9
02.4.3 Electricity, control, lighting and lift	83.3	101.8	0.9	1.9
03 SERVICES	90.2	100.0	1.5	0.2
03.1 SITE AND FIXTURE SERVICES	76.7	100.1	1.8	0.3
03.1.1 Transport	27.1	96.3	-1.0	-3.4
03.1.2 Mechanical work and hoisters	9.0	98.4	-1.0	-0.6
03.1.3 Site facilities, scaffolding and weather protection	21.0	103.1	6.7	4.2
03.1.4 Moulding equipment and supporting	1.5	98.3	0.0	0.9
03.1.5 Waste charges	10.8	104.6	0.0	4.6
03.1.6 Site energy	7.2	100.8	5.1	-2.1
03.2 OTHER SERVICES	13.5	99.8	0.0	-0.6
03.2.1 Insurance	4.5	100.1	0.0	0.2
03.2.2 Connection charges	9.0	99.7	0.0	-1.0

### Appendix table 2. Residential building 2015=100, April 2016

	Weights	Index	Monthly change, %	Annual change, %
0 Total index	1000	100.3	0.2	0.4
01 New building of residential buildings	400	100.2	0.1	0.3
01.1 Detached house	150	100.2	0.2	0.3
01.2 Block of flats	250	100.3	0.1	0.3
02 Renovation building of residential buildings	600	100.3	0.2	0.4
02.1 Dwelling repairs of residential buildings	240	101.3	0.3	1.5
02.2 Building repairs of residential buildings	360	99.6	0.1	-0.4
02.2.1 Building repairs of detached houses	180	99.4	0.1	-0.6
02.2.2 Building repairs of blocks of flats	180	99.8	0.1	-0.2

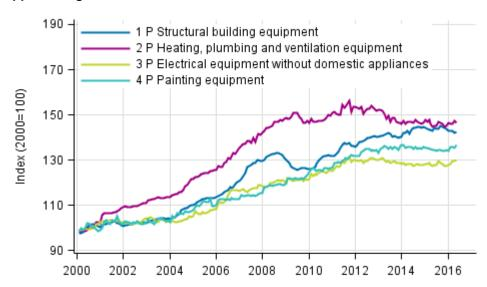
## Appendix figures

Appendix figure 1. Input indices 2015=100, largest annual changes, per cent



Source: Statistics Finland

#### Appendix figure 2. Index clause sub-indices P 2000=100



Source: Statistics Finland



Suomen virallinen tilasto Finlands officiella statistik Official Statistics of Finland

Prices and Costs 2016

#### Inquiries

Mari Ylä-Jarkko

Jose Lahtinen 029 551 3776 Merja Järvinen 029 551 2458 Director in charge:

rakennus.indeksit@stat.fi www.stat.fi

Source: Building cost index. Statistics Finland