

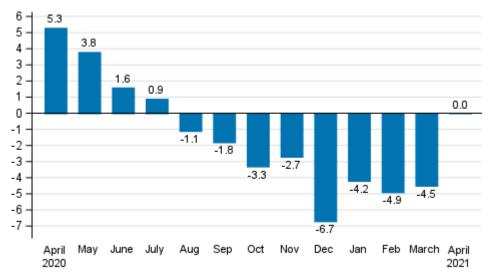
Index of turnover of construction

2021, April

Preliminary data: Turnover of construction enterprises was on level with the year before in April

According to Statistics Finland's preliminary data, the working day adjusted turnover of construction enterprises was on level with the year before in April 2021.

Annual change in working day adjusted turnover of construction, % (TOL 2008)

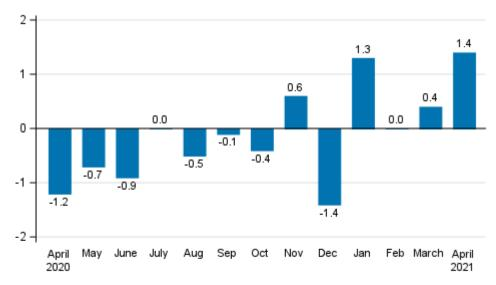


Source: Statistics Finland

Turnover increased compared with the previous month

According to the preliminary data, seasonally adjusted turnover in construction increased by 1.4 percent in April 2021 from March. In March, seasonally adjusted turnover increased by 0.4 per cent and in February turnover was on level with one month ago.

Change in seasonally adjusted turnover of construction from the previous month, % (TOL 2008)



Source: Statistics Finland

The calculation of indices of turnover of construction is based on the Tax Administration's data on self-assessed taxes, which are supplemented with Statistics Finland's sales inquiry. The monthly turnover of construction enterprises can have even large variations due to invoicing practices. The final invoice for major projects may be recorded in the sales of one month, even if the project had required the work of several months or years.

The factors caused by the variation in the number of weekdays are taken into account in adjustment for working days. This means taking into consideration the lengths of months, different weekdays and holidays. In addition, seasonal variation is eliminated from seasonally adjusted series, on account of which it makes sense to compare observations of two successive months as well.

The data for the latest month are preliminary and are released at a delay of around four weeks. The data may become significantly revised particularly in coming months.

Contents

Tables	
Appendix tables	
Appendix table 1. Year-on-year change in working day adjusted turnover, % (TOL 2008)	4
Figures	
Appendix figures	
Appendix figure 1. Turnover of construction, trend series	5

Appendix tables

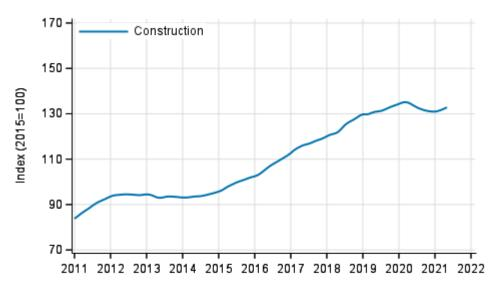
Appendix table 1. Year-on-year change in working day adjusted turnover, % (TOL 2008)

	Year-on-year change by three-month period, % ¹⁾				Cumulative year-on-year change, % ¹⁾	Year-on-year change in the latest month, $\%^{1)}$
	05-07/2020	08-10/2020	11/20-01/21	02-04/2021	01-04/2021	04/2021
F Construction	2.1	-2.1	-4.7	-3.1	-3.3	0.0

¹⁾ Year-on-year change compares the value for an examined time period to the value for the corresponding time period twelve months back.

Appendix figures

Appendix figure 1. Turnover of construction, trend series



Source: Statistics Finland



Suomen virallinen tilasto Finlands officiella statistik Official Statistics of Finland

Construction 2021

Inquiries

Lauri Pullinen 029 551 3043 Maija Sappinen 029 551 3348 Head of Department in charge: Katri Kaaja

rakennus.suhdanne@stat.fi www.stat.fi

Source: Index of turnover of construction, Statistics Finland