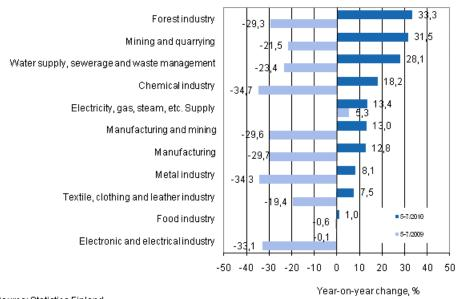
# Index of turnover in industry

2010, July

# *Turnover in manufacturing grew by nearly 13 per cent in May to July from the year before*

According to Statistics Finland, in the May to July period of 2010 turnover in manufacturing was 12.8 per cent higher than in the corresponding period of the year before. Domestic sales grew by 10.9 per cent and export turnover by 14.3 per cent from one year ago.



# Annual change in turnover in selected manufacturing industries during 5–7/2010, % (TOL 2008)

Source: Statistics Finland

Turnover went up from the corresponding period of the previous year in nearly all sub-industries. The largest growths were seen in the forest industry (33.3%), in mining and quarrying (31.5%) and in water supply, sewerage and waste management (28.1%). In the electronic and electrical industry turnover was almost unchanged from the previous year (-0.1%).

The index of turnover in industry describes enterprises whose main industry is manufacturing. The calculation of the indices is based on the Tax Administration's value added tax data which are supplemented with data obtained with Statistics Finland's sales inquiry. The monthly turnovers of manufacturing enterprises can vary considerably, especially in the metal industries. The variation is mainly due to invoicing practices. The final invoice for major machinery deliveries and projects may be recorded in the sales of one month, even if the delivery had required the work of several months or years.

### Contents

#### Tables

Appendix tables
Appendix table 1. Year-on-year change in turnover by industry, % (TOL 2008)4

### Figures

#### Appendix figures

Appendix figure 1. Trend series on total turnover, domestic turnover and export turnover in manufacturing 1/1995–7/2010	5
Appendix figure 2. Trend series on total turnover, domestic turnover and export turnover in the forest industry 1/1995–7/2010.	5
Appendix figure 3. Trend series on total turnover, domestic turnover and export turnover in the chemical industry 1/1995–7/2010.	
Appendix figure 4. Trend series on total turnover, domestic turnover and export turnover in the electronic and electrical industry 1/1995–7/2010	6

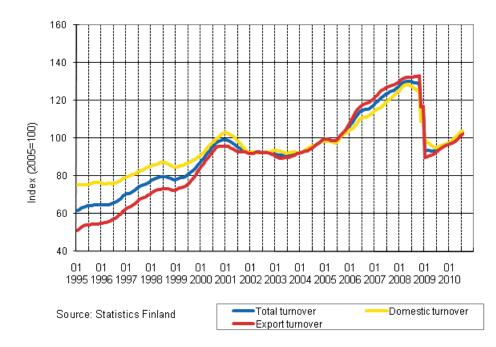
## Appendix tables

	Year-on-year change by three-month period, $\%^{1)}$				Cumulative year-on-year change, % <sup>1)</sup>	Year-on-year change in the latest month, % <sup>1)</sup>
	08-10/2009	11/09-01/10	02-04/2010	05-07/2010	01-07/2010	07/2010
Manufacturing (C)	-23,6	-10,4	4,1	12,8	7,1	8,5
Food industry (10-12)	-5,0	-2,8	-1,7	1,0	-1,2	-0,2
Textile and clothing industry (13-15)	-17,0	-4,5	3,4	7,5	3,7	-1,3
Forest industry (16-17)	-22,5	-0,9	12,8	33,3	20,7	25,5
Chemical industry (19-22)	-23,2	5,9	16,3	18,2	18,5	19,2
Electronic and electrical industry (26-27)	-37,6	-20,8	-0,1	-0,1	-0,4	-4,1
Metal industry (24-30)	-27,6	-18,6	0,1	8,1	2,3	2,6
Mining and quarrying (B)	-16,5	13,5	26,4	31,5	27,2	20,8
Electricity, gas, steam, etc. supply (D)	-17,4	8,1	25,8	13,4	21,9	10,9
Water supply, sewerage and waste management (E)	-13,3	-2,0	17,9	28,1	19,0	7,3

#### Appendix table 1. Year-on-year change in turnover by industry, % (TOL 2008)

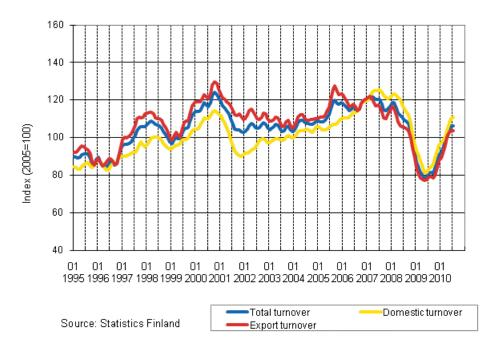
1) Year-on-year change compares the value for an examined time period to the value for the corresponding time period twelve months back.

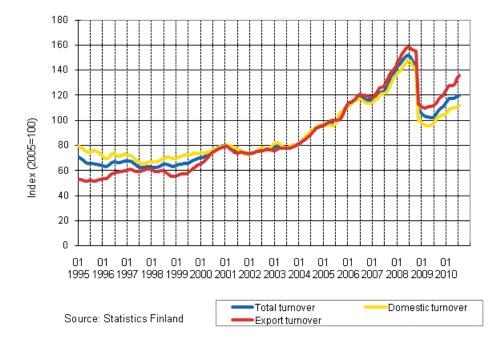
### Appendix figures



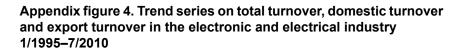
Appendix figure 1. Trend series on total turnover, domestic turnover and export turnover in manufacturing 1/1995–7/2010

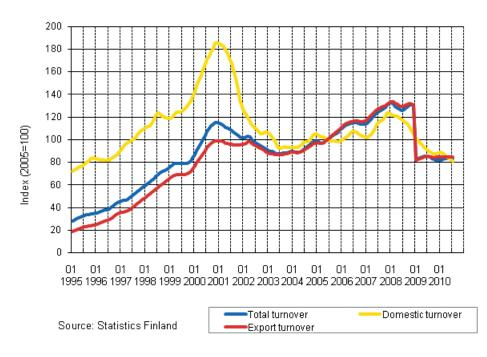
Appendix figure 2. Trend series on total turnover, domestic turnover and export turnover in the forest industry 1/1995–7/2010





Appendix figure 3. Trend series on total turnover, domestic turnover and export turnover in the chemical industry 1/1995–7/2010





# Statistics Finland

Suomen virallinen tilasto Finlands officiella statistik Official Statistics of Finland

Manufacturing 2010

#### Inquiries

Kirsi Ristola	(09) 1734 2430
Kirsi-Maaria Manninen	(09) 1734 2681
Director in charge:	
Hannele Orjala	
volyymi.indeksi@stat.fi	
www.stat.fi	

Statistics Finland, Sales Services P.O.Box 4C 0 FI-00022 STATISTICS FINLAND Tel. +358-9-1734 2011 Fax +358-9-1734 2500 sales@stat.fi www.stat.fi ISSN 1796-0479 = Official Statistics of Finland ISSN 1798-596X (pdf)